General Specifications

Description		ScanSnap SV600		
Scanner type		Over Head system, simplex scanning		
Scanning modes		Color, grayscale, monochrome, Automatic (color, grayscale, monochrome detection)		
Image senso	r	Lens reduction optics / color CCD x 1		
Light source		(White LED + lens illumination) x 2		
Optical resol	ution	Horizontal scanning: 285 to 218 dpi, Vertical scanning: 283 to 152 dpi * 1		
	Auto mode *3	"Better mode" or "Best mode": 3 seconds / page		
	Normal mode	Color / Grayscale: 150 dpi, Monochrome: 300 dpi 3 seconds / page *4		
Scanning speed	Better mode	Color / Grayscale: 200 dpi, Monochrome: 400 d 3 seconds / page *4		
(A3 landscape) *2	Best mode	Color / Grayscale: 300 dpi, Monochrome: 600 dpi 3 seconds / page *4		
	Excellent mode	Color / Grayscale: 600 dpi, Monochrome: 1,200 dpi 3 seconds / page *4		
Document size		Automatically recognizes document size, A3(landscape), A4(landscape), A5(landscape), A6(landscape), B4(landscape), B5(landscape), B6(landscape), Post card, Business card, Double Letter(landscape), Letter, Legal(landscape) and Customized size (Max: 432 x 300 mm (17.0 x 11.8 in.), Min: 25.4 x 25.4 mm (1 x 1 in.)) *5		
Document thickness		30 mm (1.18 in.) or less		
How to start scanning * 6		Select one of the below. 1. Normal scan: Press "Scan" button for every page 2. Timed Interval Scanning (Timed Mode) 3. Page turning detection		
Interface *7		USB2.0 / USB1.1 (connector: B Type)		
Image processing functions		Deskew by text on document, Auto paper size detection, Auto image rotation, Auto color detection, Book image correction *8 , Multiple document detection *9		
Magnification in vertical scanning (length)		±1.5%		
Power requirement		AC 100 to 240 V, 50 / 60 Hz		
Power consumption		Operating mode: 20 W or less Sleep mode: 2.6 W or less Auto Standby (Off) mode: 0.4 W		
Operation environment		Temperature: 5 to 35 °C (41 to 95 °F) Relative humidity: 20 to 80 % (Non-condensing)		
Dimensions (W x D x H)		210 x 156 x 383 mm		
Device weight		3 kg (6.613 lb)		
Environmental compliance		ENERGY STAR [®] / RoHS		
		Specific driver (Does not support TWAIN / ISIS™)		

document. A4 (portrail): 200 dpi, A6 size or below: 300 dpi *4 Time between actual start of scanning (scanning pad) and finish scanning, *5 For documents of thickness over 5 mm, the maximum document size is 400 × 300 mm, *6 When performing continuous scanning, time is needed for the scanning head to return to its original position. *7 Compatible with USB 3.0 port but connection will run as USB 2.0 speed. *8 Automatically correct distortion caused by the curve of an opened book or magazine. *9 Digitze multiple documents by automatically corpoping several documents in one scan.

Cleaning Materials

Description	Part number	Remarks
Cleaner F1	PA03950-0352	100 ml bottle For cleaning the glass, camera, lamp etc of the scanning head.
Cleaning Wipe	PA03950-0419	1 pack (24 packets) Wet tissue with "cleaner F1". For cleaning the glass, camera, lamp etc of the scanning head.

Software *1	Windows®	Mac OS	
Driver *1 *2	ScanSnap Manager	ScanSnap Manager	
	ScanSnap Organizer	ScanSnap Organizer	
	ScanSnap Receipt	ScanSnap Receipt	
Applications	CardMinder	CardMinder	
Applications	ABBYY FineReader for ScanSnap™	ABBYY FineReader for ScanSnap™	
	Scan to Microsoft® SharePoint®	-	
	Nuance [®] Power PDF Standard *3	Nuance® PDF Converter for Mac *3	

*1 TWAIN or ISIS™ applications cannot be used directly. *2 Image file UPEG, PDF and searchable PDF can be generated by "One Touch". The function is operable with ScanSnap Manager (ScanSnap specific driver). *3 Please refer to included license certificate to download the software.

■ ScanSnap SV600 System Requirements

WINDOWS					
ed operating systems	Windows® 10 (32-bit / 64-bit) *1	Windows [®] 8.1 (32-bit / 64-bit) *1	Windows® 7 (32-bit / 64-bit)		
ScanSnap Manager	Supported	Supported	Supported		
ScanSnap Organizer	Supported	Supported	Supported		
ScanSnap Receipt *3	Supported	Supported	Supported *4		
CardMinder*3	Supported	Supported	Supported		
ABBYY FineReader for ScanSnap™	Supported	Supported	Supported		
Scan to Microsoft® SharePoint®	Supported	Supported	Supported		
Nuance® Power PDF Standard *2	Supported	Supported	Supported *4		
CPU *6	Intel [®] Core™ i5 2.5 GHz or higher				
Memory capacity					
Display		800 x 600 pixels or higher			
Disk capacity *7	4.2 GB or	lisk space			
DVD-ROM drive	Rec	N *8			
USB port *6 *9	USB 3	SB 1.1			
	ed operating systems ScanSnap Manager ScanSnap Organizer ScanSnap Receipt *3 CardMinder *3 ABBYY FineReader for ScanSnap TM Scan to Microsoft® SharePoint® Nuance® Power PDF Standard *2 CPU *6 Memory capacity *6 Display Disk capacity *7 DVD-ROM drive	ed operating systems Windows® 10 (32-bit / 64-bit) *1 ScanSnap Manager Supported ScanSnap Organizer Supported ScanSnap Receipt *3 Supported ScanSnap Receipt *3 Supported CardMinder *3 Supported ABBYY FineReader for ScanSnap TM Supported Scan to Microsoft® Supported Nuance® Power PDF Standard*2 Supported CPU *6 Intel® C Display 1,024 pixels o Disk capacity *7 4.2 GB or DVD-ROM drive Receipt	ed operating systems Windows® 10 (32-bit / 64-bit) *1 Windows® 8.1 (32-bit / 64-bit) *1 ScanSnap Manager Supported Supported ScanSnap Organizer Supported Supported ScanSnap Receipt *3 Supported Supported ScanSnap Receipt *3 Supported Supported CardMinder *3 Supported Supported ABBYY FineReader for ScanSnap™ Supported Supported Scan to Microsoft® Supported Supported Nuance® Power PDF Standard*2 Supported Supported Nuance® Power PDF Standard*2 Supported Supported Orbut *6 Intel® Core™ i5 2.5 GHz or 4 GB or more Display 1,024 x 768 pixels or higher Disk capacity *7 Disk capacity *7 4.2 GB or more of free hard of the stallation		

USB 5.0 #10 / USB p011 #6 *8
USB 5.0 #10 / USB 1.1
USB 5.0 #10 / USB 5.0 #10 / USB 1.1
USB 5.0 #10 / USB 5.0 #10 / USB 5.0 #10 / USB 5.1 #10

Mac OS								
Recommended operating systems		macOS v10.12 (Recommended: v10.12.1or later)*2	OS X v10.11	OS X v10.10		OS X v10.8 (Recommended: v10.8.5 or later)	(Recommende	
Driver / Applications *1	ScanSnap Manager	Supported	Supported	Supported	Supported	Supported	Supporte	
	ScanSnap Organizer	Supported	Supported	Supported	Supported	Supported	Supporte	
	ScanSnap Receipt *2	Supported	Supported	Supported	Supported	Supported	Supporte	
	CardMinder	Supported	Supported	Supported	Supported	Supported	Supporte	
	ABBYY FineReader for ScanSnap [™] ∗ 3	Supported	Supported	Supported	Supported	Supported	Supporte	
	Nuance [®] PDF Converter for Mac *3	Supported	Supported	Supported	Supported	Supported	Supporte	
Hardware requirements *4	CPU*5	Intel [®] Core™ i5 2.5 GHz or higher						
	Memory capacity *5	4 GB or more						
	Display	1,024 x 768 pixels or higher						
	Disk capacity	2.6 GB or more of free hard disk space						
	DVD-ROM drive	Required for installation *6						
	USB port *5 *7	USB3.0*8 / USB2.0 / USB1.1						
Please refer to the ScanSnap website for the latest support information. *2 Please visit the website of the compared of the								

*1 Please refer to the ScanSnap website for the latest support information. *2 Please visit the website of the company for download information. http://scansap.fulisu.com/g-support/en/) *30 Compatibility may differ depending on the software's version. *4 The ScanSnap device may not work if the connected computer does not meet these requirements. *5 Scansing speeds may drop if recommended CPU, memory capacity and USB 1.1 requirements are not met. *6 if you have no DVD-ROM drive, please visit the website of the company. (http://scansnap.tulisu.com/g-support/en/) *7 ScanSnap operates on both USB 2.0 and USB 3.0 without any difference in performance. *8 Some computers do not recognize the ScanSnap when it is connected to a USB 3.0 port. In this case, please use a USB 2.0 port. *System requirements may change depending on the duration of support and the support policy of the companies that make the software listed in the table above.

Included items

 AC cable
 AC adapter
 USB cable
 Background Pad
 Set-up DVD-ROM Extenders (x2)

Option

Description	Part number	Remarks
Background Pad	PA03641-0052	Set in front of the scanner when scanning.
Dackground Lau		* One pad is bundled with the scanner.



imited, a Fujitsu company, has determined that this product the ENERGY STAR[®] guidelines for energy efficiency. ENERGY ⁹ is a registered trademark of the United States.

This scanner is designed to digitize materials that can be reproduced lawfully, in accordance with applicable copyright regulations and other laws. ScanSnap users are responsible for how they use this scanner. It is imperative that ScanSnap users comply with all applicable local rules and laws, including, without limitation, copyright laws when using this scanner.

ABBYV and FineReader are trademarks of ABBYY Software, Ltd, which may be registered in some jurisdictions. ABBYY™ FineReader™ Engine ©ABBYY. OCR by ABBYY ¥Evenote is a registered trademarks or trademarks of Evenote Corporation. *#Coogle and Google Drive are registered trademarks of Google inc. *Mittal, Pentium, and Intel Core are registered trademarks or trademarks of Intel Corporation in the United States and other countries. Excel, PowerPoint, SharePoint, Internet Explorer and OneDrive are either registered trademarks or trademarks of Apple Inc. * Microsoft, Windows, Windows Vista, Excel, PowerPoint, SharePoint, Internet Explorer and OneDrive are either registered trademarks or trademarks of Microsoft Corporation in the United States and other other countries. *Nuance, Power PDF, and PDF Converter are trademarks of Nuance Communications, Inc., and/or its licensors and is used under license. *ScanShang Logo, ScanShang Manager, ScanShang Organizer and Card/Minder are registered trademarks or trademarks of trademarks of PU Limited in Japan. *Other company names and product names are the registered trademarks or trademarks.

For more ScanSnap related information, visit our website at : http://scansnap.fujitsu.com/

▲ Safety Precautions Be sure to carefully read all safety precautions prior to using this product and use this device as instructed. Do not place this device in wet, moist, steamy, dusty or oily areas. Using this product under such conditions may result in electrical shock, fire or damage to this product.

Specifications are subject to change without notice.

©2017 PFU Limited Printed in some country 2017.4 U-110 AMN-50K6

Scansnap SVBOC

Simple, Speedy & Compact. From Paper to PDF in one touch!

Features

- Minimize unevenness in image quality with "VI technology"
- Automatically cropping of several documents with "Multiple Document Detection"
- Shorten operating time with "Page Turning Detection"
- Correct distortion and curviness of books with "Book Image Correction"
- > Various functions for making your daily work easier and simpler

Software

- Nuance[®] Power PDF Standard (Win)
- Nuance[®] PDF Converter for Mac (Mac)
- ScanSnap Receipt (Win / Mac)
- CardMinder (Win / Mac)

shaping tomorrow with you



the state of

1

A New Perspective On scanning

Digitize anything with ease

You can scan newspaper, magazines or books directly without cutting or damaging it.

Scan anything from business cards to A3 size (landscape)* documents

No more hassle to cut or fold documents larger than A4 size such as newspaper and magazines, simply position the documents and they can be scanned directly without anv extra effort.

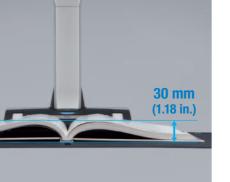
*The maximum document size will be 400 x 300 mm when the thickness of the document is over 5 mm



No problem in scanning thick documents*

Not only books or magazines, but also documents with sticky notes can be scanned directly without any difficulty. *Maximum document thickness is 30 mm (1.18 in.)

ScanSnap



No need to worry about your delicate documents or books

With "VI technology", scanning can be performed without touching the document. You do not need to worry that documents such as crayon or oil paintings, pencil writings or photos will be damaged by touching.




VI technology

(*VI technology: Versatile Imaging technology)

Equipped with "VI technology" which combines Deep depth of field lens, CCD linear image sensor and High directivity LED lamp, SV600 is able to minimize unevenness in image quality and generate smooth image even scanning from a distance.





Maintain same brightness without affecting by the surroundina

Convenient for book scanning

Step 1

You can continuously scan multiple pages smoothly.

| Page Turning Detection Automatically detect when the page is turned.

Step 2

Book Image Correction – Automatically correct distortion caused by the curve of an opened book. You can confirm and fine tune the scanned images on the preview dialog after scanning.





Can easily correct distortion of the document.

Point Retouch function Finger images scanned while suppressing the document can be corrected with ease.

Smooth operation with the assist of various functions

Quick Menu saves time



Quick Menu: Favorites

to display just your favorites.

Automatically cropping of several documents with "Multiple Document Detection"*

With only one touch and one scan, the "Multiple Document Detection" function is able to crop several documents at the same time when positioning in the scanning area. You can save time and hassle by placing several business cards, photos, newspaper clippings and other documents at once and let SV600 does the cropping intelligently for you. *Up to 10 documents can be cropped automatically. At least 15 mm is needed between docur

Fast start up time and scanning speed lead to time saving and efficiency

SV600's start up time is so guick; scanning is ready in only 3 seconds after switching on the scanner. Furthermore, less than 3 seconds are needed for scanning large A3 size documents. This high speed scanning let you enjoy stress free scanning.

Making ScanSnap Connect Application more convenient

With ScanSnap Sync, whichever device you are on, you can use scanned data from either ScanSnap Organizer or the mobile app ScanSnap Connect Application. ScanSnap Sync automatically synchronizes scanned data between the two. This gives you more flexibility for data management regardless of your location.

*ScanSnap Sync is realized by utilizing a third party cloud service such as Google Drive, OneDrive and Dropbox. For the latest support information of cloud services, please visit the ScanSnap website

Timed Mode

You can set the time to start scanning after the "Scan" button is pressed.

(When continuous scanning) you can set the time interval before the next scanning to begin.



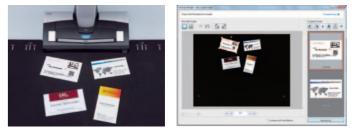


Even first-time ScanSnap user can master the functions by navigating through the Quick Menu. ScanSnap's Quick Menu automatically pops up after scanning to enable you to link the data to an application, quickly and easily. You do not have to remember any complicated procedures; just simply click the icon on screen.



Ouick Menu: Recommended Icons of the recommended application is displayed in priority.

It can be easily customized



Compact design that does not occupy much work space

SV600 is compact and you can use your work space efficiently as you only need space to place document when scanning. Unlike flatbed scanner, it will not occupy your valuable desk space all the time.

Receipt software with multi-currency support-A few simple steps to digitize and manage the information on your receipts

ScanSnap Receipt allows you to easily scan and extract information from your receipts, and export the data for other accounting software. The sophisticated features within ScanSnap Receipt automatically support various languages and currencies.

*Please visit the ScanSnap website for details on which languages and currencies are supported.

